### Stores on GunBroker.com



A <u>GunBroker.com Seller Store</u> is a <u>self-service offering</u>, enabling GunBroker.com sellers to create and design a storefront to highlight listings on GunBroker.com. This allows seller to present items in a unique manner on GunBroker.com, providing buyers with a curated shopping experience.

Search All Categories Advanced Search Sign In / Register ▼ Browse Categories ▼ Help STORES ON GUNBROKER.COM Search by Seller or Store Name Any # A B C D E F G H I J K L M N O P Q R S T U V W X Y Z BlackMarketArms Bryant Ridge Co. CAROLINA CALIBER Carolina Caliber Company VIEW STORE » VIEW STORE » VIEW STORE » fuquaygun1 Lock, Stock and Barrel **DLSUPPLIES VIEW STORE »** VIEW STORE » **VIEW STORE » HUNTING & OUTDOOR LODG** Reedsgunsandammo SportsmansSupply The Modern Sportsman REEDS **VIEW STORE » VIEW STORE »** VIEW STORE » The-Shootin-Shop **Barrels And Arrows** ammo-arms VIEW STORE » **VIEW STORE » VIEW STORE »** guncrewllc **BossFirearmsCo Cove Creek Outfitters** B055 Cove Creek VIEW STORE » **VIEW STORE » VIEW STORE »** 

www.gunbroker.com/s/

## What is the process?



#### How do sellers request a store?

There is a request form at the bottom of the Seller Store pages: <a href="https://www.gunbroker.com/s/request-a-store/">https://www.gunbroker.com/s/request-a-store/</a>

#### How do sellers request a premium store?

- On the Request a form page, Select "Premium Template" on the form to use one of the premium templates.
- Select "Custom Template" to request a custom built template to the sellers specifications.
- Agree to the billing terms on the form, and GunBroker Managed
   Advertising will contact the seller to setup billing.

#### How does my store content get updated?

Design elements used in the store will be created and built by the seller, using our content management system and pre-built templates. Note that all links must go to a page on GunBroker.com.

#### Once a seller requests a store, what happens?

Once approved, Seller will receive a support ticket response containing a login, and a base starter store will be setup. Timeframe is 6 -10 business days. This base store will consist of a seller name, link to items, a standard set of carousels in commonly used categories.

The seller will then be able to customize their store page by adding images, copy, and links.

#### How do sellers update their store?

Log into the store with the provided credentials and login url. Go to the Get Started Section, which has the following information:

- Setting up your store information
- Carousel FAQs
- View Category IDs (for building carousels)
- How to change your password

When finished select "Submit Revision"

GB Staff will review your submission and publish. If changes to content are required, GB will advise seller.

#### Once submitted, how long does the review process take?

The moderation process can take 3-5 business days.


#### How often can I make changes to my store?

As often as you like.

# How to users find my store?

- There is a link to browse all stores on the header of every page.
- On Seller's items, there is a link to view seller's store.
- On Seller feedback page, there is a link.
- Each store will have a unique URL which can be leveraged in Seller's marketing to land users on their store.







## What options are available?



The following options are available:

**Basic Template: (free)** 

Basic stores are complimentary for those seller accounts that qualify.

Criteria for qualification can be found here: <a href="https://www.gunbroker.com/s/request-a-store/">https://www.gunbroker.com/s/request-a-store/</a>

### Premium Template (Select from predesigned library):

Flat monthly fee of \$100/month (or \$1,000 billed annually) – 12-month commitment

Premium 2 column Template

Premium 3 column Template with Banners

Premium 4 column Template with Banners

Premium Content/Storytelling Template

Premium Content/Storytening Templat


Premium Grid Template 4×4 Grid

All premium templates include spot for Video

#### **Paid Custom Template:**

Flat monthly fee of \$250/month, (or \$2,500 if billed annually) – 12-month commitment Plus \$500 setup fee.

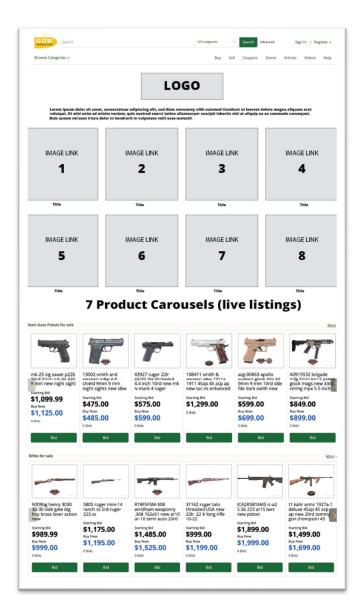
Custom 1-page template built to the seller's specifications.



#### FREE TEMPLATE

### Basic Seller Store

- Base store is initially built with up to 7 product carousels.
- Seller may add up to 8 images with links to products sold on GunBroker.com.
- View live example:
- https://www.gunbroker.com/s/templates/example-free-template/






#### PREMIUM TEMPLATE

## Premium Grid Template

- Static Hero Image or Logo
- Short Text Field (up to 500 characters)
- Up to 16 images in grid format
- Long form Text (up to 1,000 characters)
- 1 video (YouTube or Vimeo)
- Up to 7 product carousels
- View live example:
- https://www.gunbroker.com/s/templates/examplepremium-grid-template/






# Premium Content/Storytelling

Curated display with blocks for imagery text or video 8 content areas (text, imagery, video). Static hero at top.

- Static Hero Image or Logo
- Short Text Field (up to 500 characters)
- 1 optional video (YouTube or Vimeo)
- Up to 8 blocks of image and text
  - 4 image blocks
  - 4 text/button blocks
- Long form Text (up to 1,000 characters)
- Up to 7 product carousels
- View live example:

https://www.gunbroker.com/s/templates/example-premium-content-template/






#### PREMIUM TEMPLATE

## 2 column layout

Feature a large hero image displayed prominently at the top of the page.

- 2 column layout
- Logo
- Short Text Field (up to 500 characters)
- Up to 8 images in 2 column format
- Long form Text (up to 1,000 characters)
- 1 optional video (YouTube or Vimeo)
- Up to 7 product carousels
- View example:

https://www.gunbroker.com/s/templates/example-premium-2-column-layout/






#### PREMIUM TEMPLATE

# 4 column Template with Multiple Banners

- 4 column layout
- Static Hero Image or Logo
- Short text field (up to 500 characters)
- 2 full width banners
- Up to 8 images in 4 column format
- Long form text (up to 1,000 characters)
- 1 optional video (YouTube or Vimeo)
- Up to 7 product carousels
- View example:

https://www.gunbroker.com/s/templates/example-premium-4-column-template-with-multiple-banners/






# 3 column Template with Multiple Banners

- 3 column layout
- Static Hero Image or Logo
- Short text field (up to 500 characters)
- 2 full width banners
- Up to 6 images in 4 column format
- Long form text (up to 1,000 characters)
- 1 optional video (YouTube or Vimeo)
- Up to 7 product carousels
- View example:

https://www.gunbroker.com/s/templates/example-premium-3-column-template-with-banners/






## Custom Template

Custom 1-page template will be built to the seller's specifications.

Seller will submit the following:

- 1. Diagram for GunBroker.com to build a 1-page template.
- 2. Images, links and graphics to be used in the template
- 3. Final approved copy to be used on the page
- 4. Specification of carousel title, keyword and/or category.

Initial setup of template will be built by GB. Changes to graphics after store launch will be made by the seller in a self-service capacity.



### Get Started



If you are interested in a GunBroker Seller Store, please complete the request a store form and a representative will get back with you.

https://www.gunbroker.com/s/request-a-store/

If you are a manufacturer wishing to create a store, please contact our advertising team directly at <a href="mailto:advertising@gunbroker.com">advertising@gunbroker.com</a>